#### UCRIVERSITY OF CALIFORNIA

#### U C R 2 0 2 0






CHANCELLOR TIMOTHY P. WHITE SEPTEMBER 15, 2010

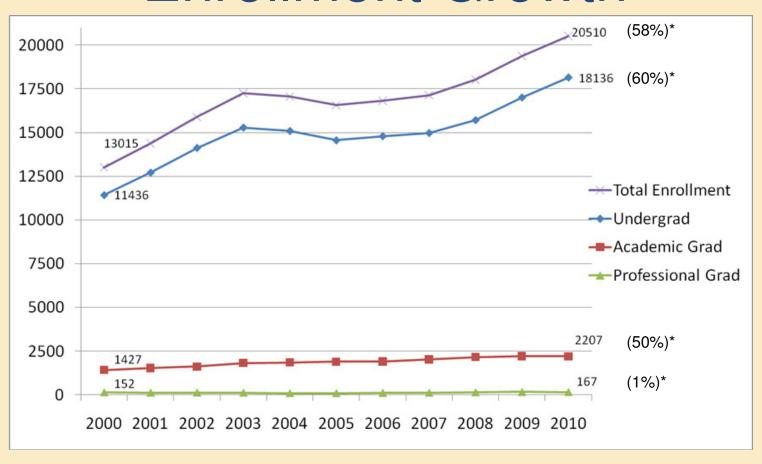


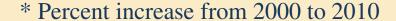
#### Overview

- Context: UCR today
- Vision
- Strategic Goals and Metrics
- Resources
- Living the Promise at UCR



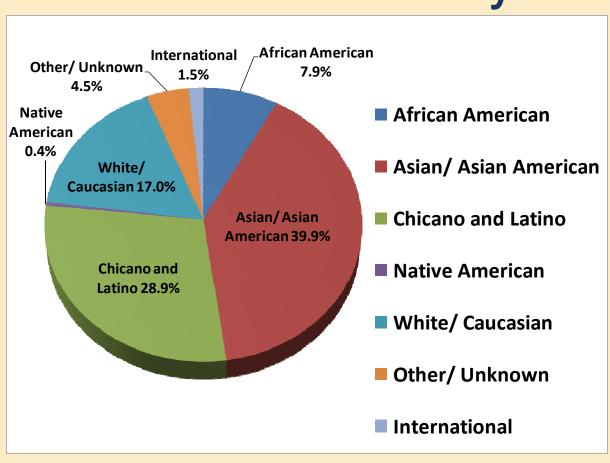
#### **Enrollment Growth**







## Student Diversity\*





#### Six-Year Graduation Rates\*

| African American                    | 68% |
|-------------------------------------|-----|
| Asian/Asian American                | 70% |
| Chicano and Latino                  | 64% |
| White/Caucasian                     | 66% |
| Native American/Other/International | 69% |
| Overall                             | 68% |



\* Average of three cohorts, 2001 to 2003





#### How UCR Ranks

• 4<sup>th</sup> most diverse in the nation; 1<sup>st</sup> in California

- U.S. News & World Report (2011)

• 41st overall among public universities

- U.S. News & World Report (2011)

• 10<sup>th</sup> in the nation for social mobility

- Washington Monthly (2010)

• "Green" rating: 96 on scale of 99

- Princeton Review (2010)





## **UCR** Contribution to Economy

- >\$1 billion annually
- Tenth largest employer in Inland Southern California
- Nearly \$1 billion in construction, 2000-2010







#### Vision: Excellence

To be a preeminent research university that epitomizes excellence in all that we do.







## Strategic Goals



#1 – Academic excellence

#2 – Access

#3 – Diversity

#4 – Engagement



# Strategic Goal #1: Academic Excellence

 Achieve the profile of a member institution of the Association of American Universities (AAU)





# Federal Research Expenditures Per Faculty Member\*

UCR

Current

**AAU** 

**Comparisons** 

**UCR** 

Goal

\$86,050

\$150,700

\$150,000



\*Based on 2008-09 data; all filled ladder-rank faculty FTE.



#### Citations

UCR

AAU

**UCR** 

Current

Comparisons

Goal

4.85

5.06

5.10





# Percentage Graduate & Professional

**UCR** 

**AAU** 

**UCR** 

Current

**Comparisons** 

Goal

12.9%

19.6%

20%





#### Six-Year Graduation Rate

TAR TO SERVICE STATES

**UCR** 

Current

AAU

**Comparisons** 

**UCR** 

Goal

68%

69.5%

75%





## Diversity Index

UCR Current AAU Comparisons UCR Goal

.73


.41

.75





# Strategic Goal #2: Access Undergraduate Education



- Admissions criteria
- Enrollment management
- Student success





# Strategic Goal #2: Access Graduate & Professional



#### Education

- Grow proportion of graduate & professional enrollment
- Increase graduate student support
- Add new professional schools and strategically expand some existing programs



#### **UCR School of Medicine**

- Appointed vice chancellor/dean
- Completed Health
   Sciences Research
   Building
- Generated major grant, contingent on ongoing government funds





# Strategic Goal #3: Diversity

- Campus climate
- Impact on scholarship and learning
- Focus on diversity of faculty, staff, administration





# Strategic Goal #4: Engagement

- New alliances: regional to international
- Meaningful
   engagement
   opportunities for
   faculty and students







#### Resources

- Diversification of portfolio
- Administrative efficiency/effectiveness
- Advancement: philanthropy and marketing







# Living the Promise at UCR

